



L Band Patching


Overview

L band comprises four different bands on the electromagnetic spectrum: 40-60 GHz (NATO), 1-2 GHz (IEEE), 1565-1625 nm (optical), and ~ 3.5 micrometres (infrared astronomy).

In broadcast technology, L Band refers to the frequency range of 950-1450 MHz ... 950-2025 MHz in MDU systems with stacked L band signals. Satellite modems and television receivers work in this range, with the signal translated to and from the satellite band by either dedicated upconverters/downconverters or a solid-state low-noise block converter and upconverter (LNB).

The Problem

All receivers are designed with front ends featuring a generous input range and at least 50db of gain adaptable by Automatic Gain Control (AGC). Achieving full mute on the input typically requires isolation approaching 80db. Unpatched, a



receiver with leakage across the jack will compensate by increasing sensitivity until it gets the input it wants. This can usually be seen at initial patch when the signal briefly disappears until AGC obtains the required gain. The signal then reappears, apparently unaffected by patching. While it looks like the jack failed to switch, the receiver has actually compensated for the inadequate level. Most professional receivers have an input indicator which will show the drop but the "capture" effect of the front end will completely eliminate any cross-coupling of the two signals, and there will be no impairment to the patched signal. This AGC response is often very confusing to operations staff, and is almost always interpreted as jack failure.

There isn't a dual video jack on the market today that can meet the necessary level of isolation, so AVP does not recommend a dual video jack for L Band service. Even a BNC bulkhead using a BNC patchcord will have isolation issues when:

- LNBs connected to the upper row are powered
- The BNC patchcord is connected to a receiver input
- The other end of the BNC patchcord is held close to a BNC with a feed from an LNB

The signal from the LNB will radiate from the open BNC on the panel to the BNC on the end of the patchcord. At this point the receiver will often un-mute and display the signal from the LNB.

The Solution

Because L Band service carries too much power on the cable for normaling contacts and terminating resistors

in a video jack, the answer is non-terminated midsize single jacks with looping plugs and/or insulated bulkhead BNC panels.

AVP midsize single video jacks with looping plugs for normaling provide excellent return loss, the best isolation, and absolutely no issue with current load up to 2 amps.







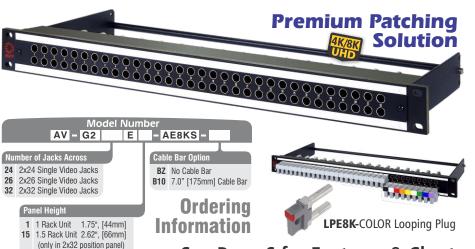
2 2 Rack Unit 3.50", [89mm]

Partners in Broadcast, Telecom & Satellite Solutions

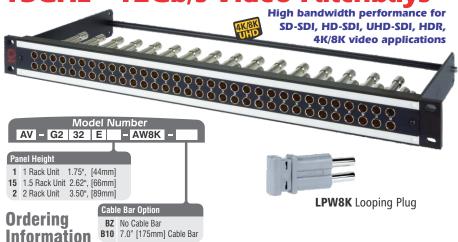
L Band Patching

The Problem & Solutions

UHD 4K/8K E-Series 20GHz - 12Gb/s Video Patchbays








See Page 7 for Features & Charts

SuperHD+ Series


See Page 6 for Features & Charts

3.0GHz - 3Gb/s Midsize Singles Video Patchbays



Insulated BNC Bulkhead Patchbays





Non-Recessed Connector Patchbays

Semi-Recessed Connector Patchbays

Features

- Heavy-duty Rigid Phenolic Panels
- Attractive textured black semi-gloss finish
- Hi-Performance 24GHz BNC-BNC Connectors
 Configurations up to 4x24
- Non-Recessed available in 12, 16, 20 & 24 positions
- Semi-Recessed available in 12, 16 & 20 positions

Model	Description	
BNC-BNC Non-recessed Co	onnector Patchbays	
WK-F116E1-JJ300-BZ	1RU, 1x16 position, BNC-BNC non-recessed panel, 16 JJ	300 connectors, no cable bar
WK-F216E2-JJ300-BZ	2RU, 2x16 position, BNC-BNC non-recessed panel, 32 JJ	1300 connectors, no cable bar
WK-F320E2-JJ300-BZ	2RU, 3x20 position, BNC-BNC non-recessed panel, 60 JJ	1300 connectors, no cable bar
WK-F216E2-Z-BZ	2RU, 2x16 position, BNC-BNC non-recessed panel, empty	
BNC-BNC Semi-recessed C	onnector Patchbays	
WK-G116E1-JJ300-BZ	1RU, 1x16 position, BNC-BNC semi-recessed panel, 16 JJ	300 connectors, no cable bar
WK-G216E2-JJ300-BZ	2RU, 2x16 position, BNC-BNC semi-recessed panel, 32 JJ	1300 connectors, no cable bar
WK-G320E2-JJ300-BZ	2RU, 3x20 position, BNC-BNC semi-recessed panel, 60 JJ	1300 connectors, no cable bar
WK-G216E2-Z-BZ	2RU, 2x16 position, BNC-BNC semi-recessed panel, empty	